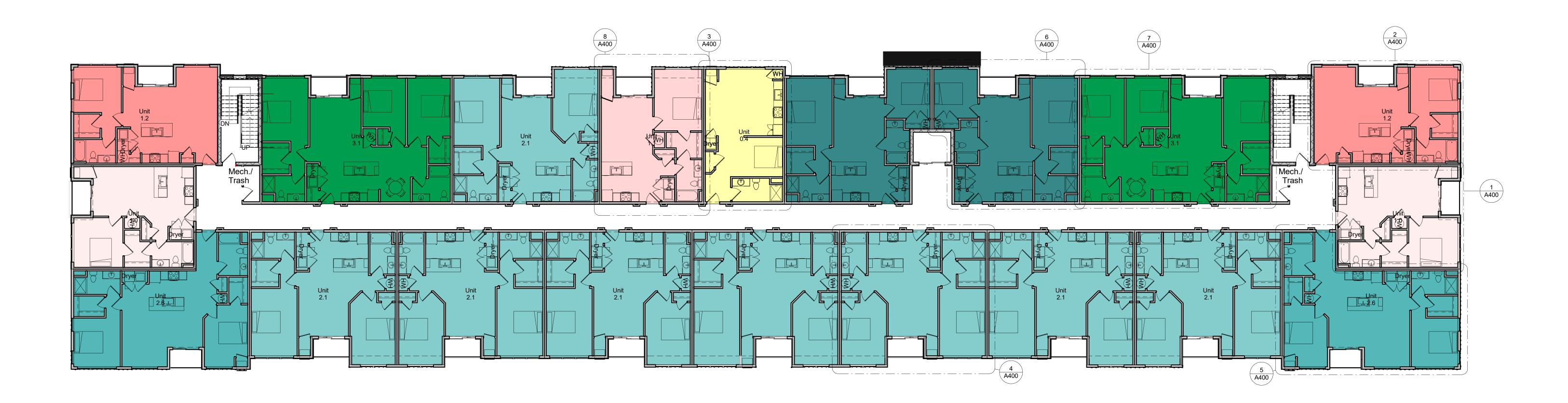


 $1 \frac{1 \text{st Floor} \quad \text{(Garage Level)}}{3/32" = 1'-0"}$



2nd Floor Plan 3/32" = 1'-0"

	Building D Unit	Matrix	
Unit Type	Unit Description	Square Foot	Count
Unit 0.1	Efficiency	533 SF	3
Unit 1.0	1 Bed 1 Bath	650 SF	6
Unit 1.1	1 Bed 1 Bath	670 SF	3
Unit 1.2	1 Bed 1 Bath	742 SF	6
Unit 2.1	2 Bed 2 Bath	965 SF	24
Unit 2.6	2 Bed 2 Bath	1023 SF	6
Unit 2.7	2 Bed 2 Bath	1143 SF	6
Unit 3.1	3 Bed 2 Bath	1255 SF	6
Unit Total: (60		

Unit Type	Unit Description	Square Foot	Cour
Unit 0.1	Efficiency	533 SF	3
Unit 1.0	1 Bed 1 Bath	650 SF	6
Unit 1.1	1 Bed 1 Bath	670 SF	3
Unit 1.2	1 Bed 1 Bath	742 SF	6
Unit 2.1	2 Bed 2 Bath	965 SF	24
Unit 2.6	2 Bed 2 Bath	1023 SF	6
Unit 2.7	2 Bed 2 Bath	1143 SF	6
Unit 3.1	3 Bed 2 Bath	1255 SF	6
Unit Total: 6	60		

Building F Unit Matrix

All drawings, designs and plans contained herein are proprietary and the exclusive property of Vanguard Development Group, Inc. The use, reproduction, or imitation of any or all portions of this sheet without prior written authorization of Vanguard Development, Inc. is prohibited under the protections afforded by applicable State and Federal law.

VANGUARD
DEVELOPMENT GROUP, INC.

VanguardDG.com

Design/Build General Contractor:
Vanguard Development Group Inc.
1801 Fruitville Pike, Suite 200
Lancaster, PA 17601
Phone: 717-291-2000 Fax:
717-392.4594

Project Manager: Chad Horst chad@vanguarddg.com

Sr. Designer: Jamie Groff

jamie@vanguarddg.com

derek@vanguarddg.com

Derek Stoner

hiques Crossin

Rev	vision Desc	ription
No.	Desc.	Date

1st and 2nd Floor Plan

Project Number 2101

Date 2/13/2023

Preliminary Design

A100



3rd Floor Pan 3/32" = 1'-0"



2 4th Floor Plan 3/32" = 1'-0"

	Building D Unit	Matrix	
Unit Type	Unit Description	Square Foot	Count
Unit 0.1	Efficiency	533 SF	3
Unit 1.0	1 Bed 1 Bath	650 SF	6
Unit 1.1	1 Bed 1 Bath	670 SF	3
Unit 1.2	1 Bed 1 Bath	742 SF	6
Unit 2.1	2 Bed 2 Bath	965 SF	24
Unit 2.6	2 Bed 2 Bath	1023 SF	6
Unit 2.7	2 Bed 2 Bath	1143 SF	6
Unit 3.1	3 Bed 2 Bath	1255 SF	6
Unit Total:	60		

Unit Type	Unit Description	Square Foot	Cour
Unit 0.1	Efficiency	533 SF	3
Unit 1.0	1 Bed 1 Bath	650 SF	6
Unit 1.1	1 Bed 1 Bath	670 SF	3
Unit 1.2	1 Bed 1 Bath	742 SF	6
Unit 2.1	2 Bed 2 Bath	965 SF	24
Unit 2.6	2 Bed 2 Bath	1023 SF	6
Unit 2.7	2 Bed 2 Bath	1143 SF	6
Unit 3.1	3 Bed 2 Bath	1255 SF	6
Unit Total: 6	60		

Building F Unit Matrix

All drawings, designs and plans contained herein are proprietary and the exclusive property of Vanguard Development Group, Inc. The use, reproduction, or imitation of any or all portions of this sheet without prior written authorization of Vanguard Development, Inc. is prohibited under the protections afforded by applicable State and Federal law.

VANGUARD
DEVELOPMENT GROUP, INC.

VanguardDG.com

Design/Build General Contractor:
Vanguard Development Group Inc.
1801 Fruitville Pike, Suite 200
Lancaster, PA 17601
Phone: 717-291-2000 Fax:
717-392.4594

Project Manager: Chad Horst chad@vanguarddg.com

Sr. Designer: Jamie Groff jamie@vanguarddg.com

Designer: Derek Stoner derek@vanguarddg.com

iques Crossing

Rev	ision Desc	cription
No.	Desc.	Date

3rd and 4th Floor Plan

Project Number

Date 2/13/2023

Drawn By DAS

Preliminary Design

A101



VANGUARD DEVELOPMENT GROUP, INC.

VanguardDG.com

Design/Build General Contractor:
Vanguard Development Group Inc.
1801 Fruitville Pike, Suite 200

Project Manager: Chad Horst chad@vanguarddg.com

jamie@vanguarddg.com

derek@vanguarddg.com

Crossing Chiques

Rev	ision Desc	cription	
No.	Desc.	Date	

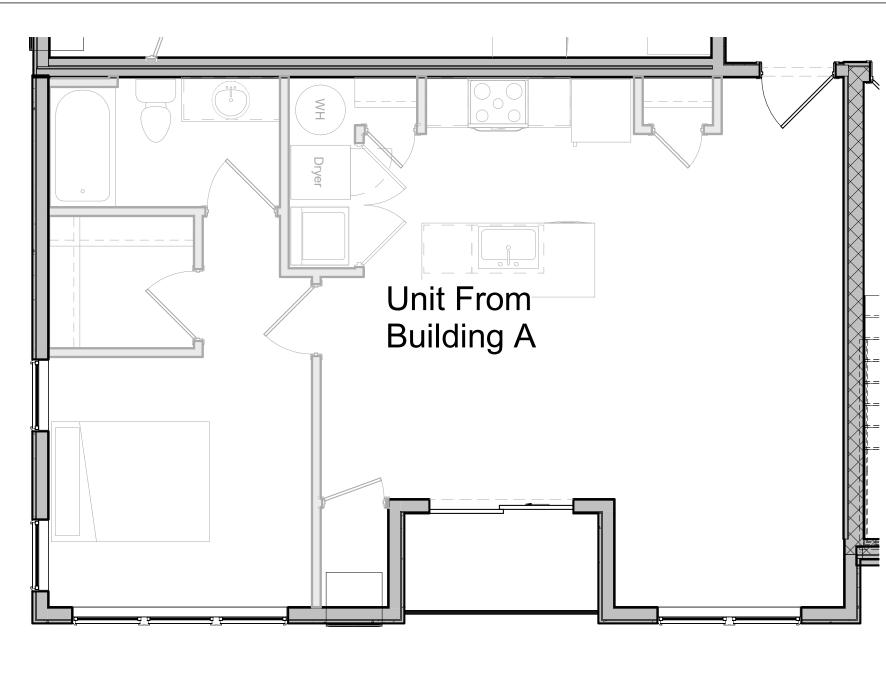
Building Type 'D' and 'F'

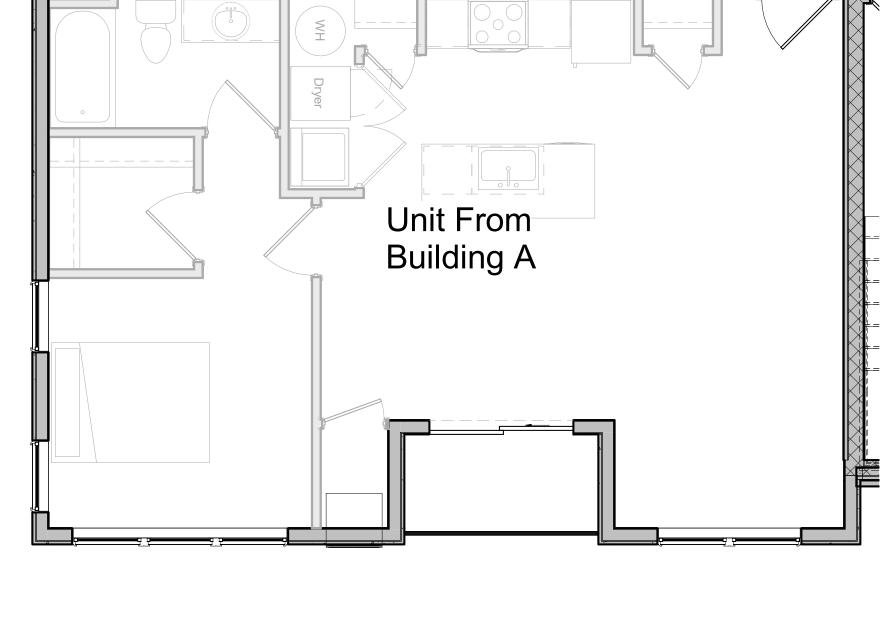
Elevations

2/13/2023

Drawn By Preliminary Design









2 Enlarged Floor Plan - Unit 1.2 1/4" = 1'-0"



rossing Chiques

VANGUARD
DEVELOPMENT GROUP, INC.

VanguardDG.com

Design/Build General Contractor:
Vanguard Development Group Inc.
1801 Fruitville Pike, Suite 200
Lancaster, PA 17601
Phone: 717-291-2000 Fax:
717-392.4594

Project Manager: Chad Horst chad@vanguarddg.com

Sr. Designer: Jamie Groff

jamie@vanguarddg.com

derek@vanguarddg.com

Derek Stoner

Dai		
Ke/	ision Des	scription
No.	Desc.	Date
– '	nlarged Plans	
Project	Number	210
Date	2	/13/202
Drawn	Ву	DA

All drawings, designs and plans contained herein are proprietary and the exclusive property of Vanguard Development Group, Inc. The use, reproduction, or imitation of any or all portions of this sheet without prior written authorization of Vanguard Development, Inc. is prohibited under the protections afforded by applicable State and Federal law.

A400